Annual Quality Assurance Report 2013 – 2014





Shree Chanakya Education Society's

Indira College of Commerce and Science

Tathwade, Pune – 411033

Website: www.iccs.ac.in

Email: principal@iccs.ac.in

ANNUAL QUALITY ASSURANCE REPORT

SUBMITTED TO NATIONAL ASSESSMENT AND ACCREDITATION COUNCIL (NAAC) BANGALORE – 560072

2013-2014

The Annual Quality Assurance Report (AQAR) of the IQAC

All NAAC accredited institutions will submit an annual self-reviewed progress report to NAAC, through its IQAC. The report is to detail the tangible results achieved in key areas, specifically identified by the institutional IQAC at the beginning of the academic year. The AQAR will detail the results of the perspective plan worked out by the IQAC. (Note: The AQAR period would be the Academic Year. For example, July 1, 2012 to June 30, 2013)

Part – A

1. Details of the Institution

1.1 Name of the Institution:	Indira College of Commerce and Science
1.2 Address Line 1:	"Dhruv", 89/2A
Address Line 2:	New Pune - Mumbai highway, Tathwade
City/Town:	Pune
State:	Maharashtra
Pin Code:	411033
Institution e-mail address:	principal@iccs.ac.in
Contact Nos. :	020-66759502/507
Name of the Head of the Institution:	Dr. V.S. Devdhar
Tel. No. with STD Code:	020-66759602
Mobile:	9552626127
Name of the IQAC Co-ordinator:	Prof. Janardan Pawar
Mobile:	9552626127

IQAC e-mail address:

iqaciccs@iccs.ac.in

1.3 NAAC Track ID (For ex. MHCOGN 18879): MHCOGN13734

- 1.4 NAAC Executive Committee No. & Date: EC/47/A4A125 (For Example EC/32/A&A/143 dated 3-5-2004. This EC no. is available in the right corner- bottom of your institution's Accreditation Certificate)
- 1.5 Website address: www.iccs.ac.in

Web-link of the AQAR: www.iccs.ac.in/aqar2013-14.doc

For ex. http://www.ladykeanecollege.edu.in/AQAR2012-13.doc

1.6 Accreditation Details

Sr. No.	Cycle	Grade	CGPA	Year of Accreditati on	Validity Period
1	1 st Cycle	В	2.90	2009	2014
2	2 nd Cycle	NIL	NIL	NIL	NIL
3	3 rd Cycle	NIL	NIL	NIL	NIL
4	4 th Cycle	NIL	NIL	NIL	NIL

1.7 Date of Establishment of IQAC: DD/MM/YYYY: 07/09/2009

1.8 AQAR for the year (for example 2010-11): 2013-2014

1.9 Details of the previous year's AQAR submitted to NAAC after the latest Assessment and Accreditation by NAAC (*(for example AQAR 2010-11submitted to NAAC on 12-10-2011)*

i. AQAR <u>26/04/2010</u> (DD/MM/YYYY)

Annual Quality Assurance Report 2013-14
ii. AQAR <u>26/05/2011</u> (DD/MM/YYYY)
iii. AQAR <u>24/04/2012</u> (DD/MM/YYYY)
iv. AQAR <u>27/11/2013</u> (DD/MM/YYYY)
1.10 Institutional Status
University State Central Deemed Private
Affiliated College Yes 🔨 No
Constituent College Yes No
Autonomous college of UGC Yes No
Regulatory Agency approved Institution Yes No 🔨
(eg. AICTE, BCI, MCI, PCI, NCI)
Type of Institution Co-education 🔨 Men 🗌 Women 🗌
Urban 🔽 Rural 🗌 Tribal 🗌
Financial Status Grant-in-aid UGC 2(f) UGC 12B
Grant-in-aid + Self Financing Totally Self-financing
1.11 Type of Faculty/Programme
Arts Science 🗸 Commerce √ Law PEI (Phys Edu)
TEI (Edu) Engineering Health Science Management
Others (Specify) NIL
1.12 Name of the Affiliating University <i>(for the Colleges):</i> University of Pune
1.13 Special status conferred by Central/ State Government UGC/CSIR/DST/DBT/ICMR etc
Autonomy by State/Central Govt. / University: NIL
University with Potential for Excellence: NIL UGC-CPE: NIL
DST Star Scheme: NIL UGC-CE: NIL

Α

Annual Quality Assurance Report 2013	3-14
UGC-Special Assistance Programme:	NIL DST-FIST: NIL
UGC-Innovative PG programmes: NII	L Any other (<i>Specify</i>): NIL
UGC-COP Programmes: NIL	
2. IQAC Composition and Activ	vities
2.1 No. of Teachers	06
2.2 No. of Administrative/Technical staff	04
2.3 No. of students	01
2.4 No. of Management representatives	01
2.5 No. of Alumni	01
2. 6 No. of any other stakeholder and	NIL
Community representatives	
2.7 No. of Employers/ Industrialists	NIL

- 2.8 No. of other External Experts 01 2.9 Total No. of members 14
- 2.10 No. of IQAC meetings held: 04
- No.: 4 2.11 No. of meetings with various stakeholders: Faculty: 6

Non-Teaching Staff Students: 01 Alumni: 01 Others: NIL

No√ 2.12 Has IQAC received any funding from UGC during the year? Yes

If yes, mention the amount: NIL

2.13 Seminars and Conferences (only quality related)

(i) No. of Seminars/Conferences/ Workshops/Symposia organized by the IQAC

Total Nos.: 02 International: NIL National: NIL State: NIL Institution Level: 02

(ii) Themes: Quality Education

2.14 Significant Activities and contributions made by IQAC

Annual Quality Assurance Report 2013-14

Enhancement in teaching-learning process and research work.

2.15 Plan of Action by IQAC/Outcome

The plan of action chalked out by the IQAC in the beginning of the year towards quality enhancement and the outcome achieved by the end of the year *

Plan of Action	Achievements
SET/NET training	SET/NET training workshop
Emphasis of short-term	Started eZy triX gaming diploma, hardware training
additional certificate courses	and OS certification course, MTA and MOS
	certification courses.
Research work	National conference, registration by faculty
	members for Ph.D.

* Attach the Academic Calendar of the year as Annexure.

2.15 Whether the AQAR was placed in statutory body Yes No
Management Syndicate Any other body
Provide the details of the action taken

Management (LMC) approved AQAR and encouraged for Teachers additional qualification (SET/NET), research work and Re-accreditation process.

Part – B Criterion – I

<u>1. Curricular Aspects</u>

1.1 Details about Academic Progra	immes
-----------------------------------	-------

Level of the Programme	Number of existing Programme s	Number of programmes added during the year	Number of self-financing programmes	Number of value added / Career Oriented programmes	
PhD	NIL	01	NIL	NIL	
PG	03	NIL	NIL	NIL	
UG	05	NIL	NIL	NIL	
PG Diploma	03	NIL NIL I		NIL	
Advanced Diploma	NIL	NIL	NIL	NIL	
Diploma	NIL	NIL	NIL	NIL	
Certificate	04	NIL	NIL	NIL	
Others	03	NIL	NIL	NIL	
Total	18	01	NIL	NIL	
Interdisciplinary	NIL	NIL	NIL	NIL	
Innovative	NIL	NIL	NIL	NIL	

1.2 (i) Flexibility of the Curriculum: CBCS/Core/Elective option / Open options (ii) Pattern of programmes:

Pattern	Number of programmes
Semester	06
Trimester	NIL
Annual	02

1.3 Feedback from stakeholders* Alumni Parents Employers Students

(On all aspects) Mode of feedback :Online Manual Co-operating schools (for PEI)

*Please provide an analysis of the feedback in the Annexure

1.4 Whether there is any revision/update of regulation or syllabi, if yes, mention their salient aspects.

FYBCom/FYBCS/MCom/MSc/MCA Science(Credit System)

1.5 Any new Department/Centre introduced during the year. If yes, give details.

NIL

Criterion – II

2. Teaching, Learning and Evaluation

2.1 Total No. of permanent faculty

Total	Asst.	Associate	Professors	Others
	Professors	Professors		
36	36	NIL	NIL	32(Ad-
)hoc

2.2 No. of permanent faculty with Ph.D. 03

2.3 No. of Faculty	Asst.		Associ	ate	Profe	ssors	Other	ſS	Total	
Positions Recruited (R)	Profe	ssors	Profes	sors						
and Vacant (V) during the	R	V	R	V	R	V	R	V	R	V
year	04	04	0	0	0	0	0	0	04	04

2.4 No. of Guest and Visiting faculty and Temporary faculty:

Guest Faculty: 78

Visiting faculty: 11

Temporary faculty: 32

2.5 Faculty participation in conferences and symposia:

No. of Faculty	International	National level	State
No. of Faculty	level	National level	level
Attended	21	7	3
Presented	30	10	7
Resource	NIL	NIL	0
Persons	INIL	INIL	3

2.6 Innovative processes adopted by the institution in Teaching and Learning:

Use of ICT in teaching. Presentation and Interactive sessions of students, Guest Lectures, Soft skill training programs,

2.7 Total No. of actual teaching days during this academic year: 213

2.8 Examination/ Evaluation Reforms initiated by the Institution (for example: Open Book Examination, Bar Coding, Double Valuation, Photocopy, and Online Multiple Choice Questions):

First Year Examinations are conducted at college level in fair and transparent way. Revaluation and rechecking process is followed to give justice to students.

2.9 No. of faculty members involved in curriculum restructuring/revision/syllabus development as member of Board of Study/Faculty/Curriculum Development workshop: 29

2.10 Average percentage of attendance of students : 80 %

Title of the	Total no. of students			vivision		
Programme	appeared	Distinction %	I %	II %	III %	Pass %
BSc	136	16.91	24.94	6.61	5.88	1.57
MSc	65	36.92	47.69	4.61	0	0
BBA	142	6.33	38.73	23.94	11.97	3.52
BBM IB	32	25	37.5	18.75	12.5	0
BCA	131	9.92	45.03	22.9	10.68	9.16
BCom	234	6.83	33.76	22.64	14.10	5.98

2.11 Course/Programme wise distribution of pass percentage:

Annual Quality Assurance Report 2013-14

2.12 How does IQAC Contribute/Monitor/Evaluate the Teaching & Learning processes:

It monitors and supervise the Teaching & Learning processes

2.13 Initiatives undertaken towards faculty development

Faculty / Staff Development Programmes	Number of faculty benefitted
Refresher courses	04
UGC – Faculty Improvement Programme	NIL
HRD programmes	NIL
Orientation programmes	01
Faculty exchange programme	NIL
Staff training conducted by the university	NIL
Staff training conducted by other institutions	01
Summer / Winter schools, Workshops, etc.	NIL
Others	NIL

2.14 Details of Administrative and Technical staff

Category	Number of Permanent Employees	Number of Vacant Positions	Number of permanent positions filled during the Year	Number of positions filled temporarily
Administrative Staff	26	NIL	NIL	4
Technical Staff	8	NIL	NIL	2

Criterion – III

3. Research, Consultancy and Extension

3.1 Initiatives of the IQAC in Sensitizing/Promoting Research Climate in the institution:

IQAC promotes faculty members to registers PH.D and M.Phil degrees. Special leaves are sanctioned for course work, conferences and seminars.

3.2 Details regarding major projects

	Completed	Ongoing	Sanctioned	Submitted
Number	NIL	NIL	NIL	NIL
Outlay in Rs. Lakhs	NIL	NIL	NIL	NIL

3.3 Details regarding minor projects

	Completed	Ongoing	Sanctioned	Submitted
Number	0	02	0	09
Outlay in Rs.		10,00,000		9,10,000
Lakhs				

3.4 Details on research publications

	International	National	Others
Peer Review Journals	05	2	NIL
Non-Peer Review Journals	15	10	NIL
e-Journals	NIL	NIL	NIL
Conference proceedings	4	1	2

3.5 Details on Impact factor of publications:

 Range
 Average
 V
 h-index
 Nos. in SCOPUS

Annual Quality Assurance Report 2013-14

3.6 Research funds sanctioned and received from various funding agencies, industry and other organisations

Nature of the Project	Duration Year	Name of the funding Agency	Total grant sanctioned	Received
Major projects	NIL	NIL	NIL	NIL
Minor Projects	9	BCUD	9,10,000	9,10,000
Interdisciplinary Projects	NIL	NIL	NIL	NIL
Industry sponsored	NIL	NIL	NIL	NIL
Projects sponsored by the University/ College	NIL	NIL	NIL	NIL
Students research projects (other than compulsory by the University)	NIL	NIL	NIL	NIL
Any other(Specify)	NIL	NIL	NIL	NIL
Total	9	01	9,10,000	9,10,000

3.7 No. of books published i) With ISBN No.:- 10 Chapters in Edited Books:- 3

ii) Without ISBN No. : NIL

3.8 No. of University Departments receiving funds from : NIL

UGC-SAP	CAS		DST-FIST	
DPE		DBT	Scheme/funds	
colleges: NIL				
Autonomy	CPE		DBT Star Scheme	
INSPIRE	CE		Any Other (specify)	

3.10 Revenue generated through consultancy: NIL

3.9 For

3.11 No. of conferences	Level	Intern	Nation	State	Unive	College
		ational	al		rsity	
organized by the	Number	NIL	1	1	NIL	NIL
The stitute time to						
Institution	Sponsoring	NIL		BCUD	NIL	NIL
	agencies		BCUD			

3.12 No. of faculty served as experts, chairpersons or resource persons:- 10

Annual Quality Assurance Report 2013-14

3.13 No. of collaborations International: NIL National :NIL Any :- 7 other

3.14 No. of linkages created during this year :- 1

3.15 Total budget for research for current year in lakhs : 1,00,000/-

From Funding agency From Management of University/College

Total

3.16 No. of patents received this year : NIL

Type of Patent		Number
National	Applied	
National	Granted	
International	Applied	
International	Granted	
Commonsialiand	Applied	
Commercialised	Granted	

3.17 No. of research awards/ recognitions received by faculty and research fellows Of the institute in the year

Total	International	National	State	University	Dist	College
01	1	0	0	0	0	0

- 3.18 No. of faculty from the Institution who are Ph. D. Guides :- 3 and students registered under them :- NIL
- 3.19 No. of Ph.D. awarded by faculty from the Institution :- NIL

3.20 No. of Research scholars receiving the Fellowships (Newly enrolled + existing ones): NIL

JRF SRF project Fellows Any other	
-----------------------------------	--

3.21 No. of students Participated in NSS events:

Annual Quality Assurance Report 2013-14
University level :- 50 State level : NIL
National level: NIL International level: NIL
3.22 No. of students participated in NCC events: NIL
3.23 No. of Awards won in NSS: NIL
University level : State level
International level National level
3.24 No. of Awards won in NCC: NIL
University level State level
International level National level

3.25 No. of Extension activities organized

University f	orum :- NIL	College for	rum		
NCC	:- NIL	NSS	:- 01	Any other :-	02

3.26 Major Activities during the year in the sphere of extension activities and Institutional Social Responsibility

- 1. Bal Sanstha
- 2. Mother Teressa Orphan Home
- 3. Avishree Balsadan Daund

Criterion – IV 4. Infrastructure and Learning Resources

4.1 Details of increase in infrastructure facilities:

Facilities	Existing	Newly created	Source of Fund	Total
Campus area				4.5 acr
Class rooms	16	NIL		16
Laboratories	7			7
Seminar Halls	1			1
No. of important equipments		Xerox	Self	
purchased (\geq 1-0 lakh) during the		Machine, 2		
current year.		LCD		
Value of the equipment purchased		2,00,000		
during the year (Rs. in Lakhs)				
Others(Tutorial / Classroom)	3	2		

4.2 Computerization of administration and library :- Fedena ERP System

4.3 Library services:

	Exis	sting	Newly	Newly added		tal
	No.	Value	No.	Value	No.	Value
Text Books	5955	129987	652	113715	6607	141359
		4				9
Reference Books	5973	124848	270	151512	6243	140000
		8				0
e-Books		II	NFLIBNET	members	hip	
Journals	32	59265	2	13012	34	72289
e-Journals		II	NFLIBNET	members	hip	
Digital Database						
CD & Video	18	13895			18	13895
Others (Novels)	3523	880750	1881	470250	5404	135100
						0


	Total Computer s	Compute r Labs	Interne t	Browsin g Centres	Compute r Centres	Office	Depar t- ments	Othe rs
Existin g	333	05	05	ALL	5 Labs	01	05	04
Added	NIL	NIL	NIL	NIL	NIL	NIL	NIL	NIL
Total	333	05	05	ALL	5	01	05	04

4.4 Technology up gradation (overall)

4.5 Computer, Internet access, training to teachers and students and any other programme for technology upgradation (Networking, e-Governance etc.):

Fedena – Training – ERP System and Implementation M.Sc IT Training & IT Skill – New Technology training for Faculties

4.6 Amount spent on maintenance in lakhs :



Criterion – V 5. Student Support and Progression

5.1 Contribution of IQAC in enhancing awareness about Student Support Services

:- SC/ST/OBC Students - Scholarship and Free ship - 303

Earn and Learn Scheme, Reservation, Fees Instalments, Differently abled, Skill development program, College Magazine, Remedial Classes, Industrial Visits.

5.2 Efforts made by the institution for tracking the progression

:- Result evaluation, Placements, Research paper writing by Students.

5.3 (a) Total Number of students

UG	PG	Ph.	Others
		D.	
2658	213	NIL	NIL

(b) No. of students outside the state :- UG- 603, PG- 29

(c) No. of international students :- 135

Men :- No. 1769, 61.83 %

Women :- No. 1092, 38.16 %

Last Year (2012 - 2013)			This Year (2013 – 2014)								
General	SC	ST	OBC	Physically Challenged	Total	Gener al	SC	ST	OBC	Physic ally Challe nged	Total
2531	90	11	268		2900	2480	111	10	260		286 1

Annual Quality	y Assurance	Report 2013-14
----------------	-------------	----------------

Demand ratio :-

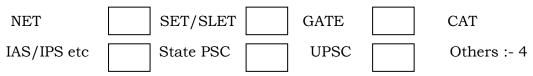
5.4 Details of student support mechani	sm for coaching for	competitive examination	s
(If any)			

Dropout % :- 0.41 %

No. of students beneficiaries

NIL	
-----	--

5.5 No. of students qualified in these examinations



5.6 Details of student counselling and career guidance

:- Subject specialization, seminar, aptitude, soft skills, class mentors, placement counsellor, care club, parents meet.

No. of students benefitted :- 208

5.7 Details of campus placement

	Off Campus		
Number of Organizations Visited	Number of Students Participated	Number of Students Placed	Number of Students Placed
32	628	132	76

5.8 Details of gender sensitization programmes

:- Self-defence session for girls students, woman grievance cell

5.9 Students Activities

5.9.1 No. of students participated in Sports, Games and other events

State/ University level :- 5 National level :- NIL International level :- NIL

No. of students participated in cultural events

State/ University level :- 10	National level :-5	International level :- NIL
-------------------------------	--------------------	----------------------------

5.9.2 No. of medals /awards won by students in Sports, Games and other events

Sports : State/ University level :- 5 National level :- NIL International level :- NIL

Cultural: State/University level :- NIL National level :- NIL International level :- NIL

5.10 Scholarships and Financial Support

	Number of students	Amount
Financial support from institution	10 (Free-ship)	1,16,000/-
Financial support from government	56 (Scholarship)	11,0,000/-
Financial support from other sources	3	62,000/-
Number of students who received International/ National recognitions	NIL	NIL

5.11 Student organised / initiatives :- NIL

Fairs : State/ University level :- :- NIL National level :- NIL International level :- NIL Exhibition: State/ University level :- NIL National level :- NIL International level:- NIL

5.12 No. of social initiatives undertaken by the students :- 03

5.13 Major grievances of students (if any) redressed :- NIL

Criterion – VI

6. Governance, Leadership and Management

6.1 State the Vision and Mission of the institution

Vision -To be a front runner in providing refined education system to create visionary professionals and entrepreneurs enriched with innovation and leadership through integration of teaching and learning, advancement of knowledge, education and research fostering an equitable and productive growth in the complex global society.

Mission - To foster the success of our students and the community through innovative and flexible learning opportunities resulting in all round development with ability to excel in dynamic global society.

 \cdot To empower all the students to lead productive lives and become contributing members of the community by applying their acquired knowledge and skills.

• To be the center of excellence for creating holistic citizens inculcated with ethical, moral and social values in diverse culture.

• To help prepare outstanding educators and research scholars through advancement in the profession of education focusing on innovative practices and sustainable development programs.

6.2 Does the Institution has a management Information System

:- Yes. MIS is inplace.

6.3 Quality improvement strategies adopted by the institution for each of the following:

6.3.1 Curriculum Development

1: Teaching plans & methodologies.

- 2: Subject allocation as per specialization of teachers.
- 3: Feedback from alumni, corporate, visiting faculties.

6.3.2 Teaching and Learning

:- Feedback , Remedial Class, Well Stocked Library, ICT, Innovative practices in teaching, seminars, FDP, QIP.

6.3.3 Examination and Evaluation

:- Different types of evaluations methods and transparency is achieved. University appointed college examination officers to ensures smooth conduction of exams.

6.3.4 Research and Development

:- Minor research projects by BCUD, appointed ARC, Financial support to present publish research papers.

6.3.5 Library, ICT and physical infrastructure / instrumentation

:- Laboratories and Library are updated, ICT based instruments and computers are purchased and used,

24 x 7 Internet, Wi-Fi, CC TV surveillance services.

6.3.6 Human Resource Management

:- Various leaves, additional increments, evaluations through CR, study leave for faculties perusing research degrees.

6.3.7 Faculty and Staff recruitment

:- LIC committee recommendation, recruitment through staff selection.

6.3.8 Industry Interaction / Collaboration

:- Active PC ensures industry- institute interaction, industry experts are invited to take workshops, "Alumni Meet" every year.

6.3.9 Admission of Students



6.4 Welfare schemes for

Following are the Welfare Schemes:

- Medi-claim Policy for Staff
- Sponsored Trainings: Teaching and non-teaching staff are being sent for various workshops and trainings and the expenses are borne by institute.
- Inter- calling Facility: Institute has tie-up with TATA Indicom for free inter calling facility.
- Staff Tour: A Teaching and non- teaching staff tour is sponsored by the Management every year.
- Staff Academy: The committee prepares the list of staff that has some special achievements in curricular, co-curricular and extra-curricular field and felicitation of these staff is done by principal in general meeting.
- > Fee concessions for wards of the staff.
- > The facility of Personal Loans &Salary-in-Advance is also given to those in need of it.
- Various festive occasions like Diwali, Navratri, Ganeshotsava are celebrated in the college wherein dinner is organized & gifts are distributed to the teaching & non-teaching staff which strengthens the bonds between members of INDIRA Family.

6.5 Total corpus fund generated

6.6 Whether annual financial audit has been done Yes	٧	No	
--	---	----	--

6.7 Whether Academic and Administrative	Audit (AAA) has been don	e?
---	--------------------------	----

Audit Type	External		Internal	
	Yes/No	Agency	Yes/No	Authority
Academic	Yes	Shashank Patki and Associate	NIL	Internal Auditors
Administrative	NIL	NIL	NIL	NIL


6.8 Does the University/ Autonomous College declares results within 30 days?

For UG Programmes	Yes 🗸	No	
For PG Programmes	Yes 🗸	No	

6.9 What efforts are made by the University/ Autonomous College for Examination Reforms?

:- Examination committee formed.

6.10 What efforts are made by the University to promote autonomy in the affiliated/constituent colleges?



6.11 Activities and support from the Alumni Association

:- Interaction with present students, sharing of knowledge, experience, suggestions, etc

6.12 Activities and support from the Parent – Teacher Association

:- Regular meetings held, student counselling and problem solving, Parents feedback, Focused on improvement area of students.

Annual Quality Assurance Report 2013-14

6.13 Development programmes for support staff

:- MSC-IT and English training for support staff, Yoga, Picnic, Readers Club, FDP, I-Care activities for Support Staff

6.14 Initiatives taken by the institution to make the campus eco-friendly

:- E-Waste Management, Hazardous waste management, Landscape garden & Sapling distribution, Green Audit System, Energy Conservation, Water harvesting, (Recycling),Efforts for carbon neutrality, Planatation, No vehicle and no lift day celebration per week, Uses of renewable energy sources- Solar Panel etc.

Criterion – VII

7. Innovations and Best Practices

7.1 Innovations introduced during this academic year which have created a positive impact on the functioning of the institution. Give details.

:- Care Club, Research Sessions, Fedena Software, Teachers Diary, Women grievance Cell, ICT Applications, etc.

7.2 Provide the Action Taken Report (ATR) based on the plan of action decided upon at the beginning of the year

:- NET/SET Preparation workshops organised,

Short term courses Launched,

National Conference Organised

7.3 Give two Best Practices of the institution (please see the format in the NAAC Self-study Manuals)

:- Intercollegiate Event,

:- Practices for Social Change.

*Provide the details in annexure (annexure need to be numbered as i, ii,iii)

7.4 Contribution to environmental awareness / protection

:- No vehicle and no lift day celebration per week, Uses of renewable energy sources-Solar Panel, Water Harvesting (Recycling), NSS, 'Samarpan' Activity. 7.5 Whether environmental audit was conducted?

Yes	V	No	
-----	---	----	--

7.6 Any other relevant information the institution wishes to add. (for example SWOT Analysis) NIL

8. Plans of institution for next year

:- Re-Accreditation process started,

Planning to arrange 'Students Conference' to motivate students for research work.



2 dr.

Prof. Janardan Pawar Coordinator, IQAC

V.S. Dud

Dr. V. S. Devdhar Principal, Indira College of Commerce and Science

Annexure I

Abbreviations:

CAS	-	Career Advanced Scheme
CAT	-	Common Admission Test
CBCS	-	Choice Based Credit System
CE	-	Centre for Excellence
COP	-	Career Oriented Programme
CPE	-	College with Potential for Excellence
DPE	-	Department with Potential for Excellence
GATE	-	Graduate Aptitude Test
NET	-	National Eligibility Test
PEI	-	Physical Education Institution
SAP	-	Special Assistance Programme
SF	-	Self Financing
SLET	-	State Level Eligibility Test
TEI	-	Teacher Education Institution
UPE	-	University with Potential Excellence
UPSC	-	Union Public Service Commission
